Adtran

Data Sheet

OSAinside™

OSA 5400 TimeCard™

Half-size PCIe card, PTP grandmaster, NTP server, boundary/slave clock



















5G Mobile

m

Defense

Data cente

Smart o

ırt grid Transport

Financia

Broadcas

Benefits

Standard PCle card Half-length, standard-height single and dual slot server card

Sophisticated, feature -rich synchronization Built-in GNSS receiver enabling PRTC and

Built-in GNSS receiver enabling PRTC and IEEE 1588v2 grandmaster (GM), boundary (BC), slave clock (SC) and NTP server functionality

Syncjack™ technology CNCC and experience groups

GNSS and synchronization assurance with comprehensive monitoring and analytics

Proven Oscilloquartz technology

OSAinside™ for faster time to market with less development and integration effort, while providing comprehensive timing functions

Highest reliability

Multiple fallback options – high-stability OCXO/rubidium, SyncE and PTP can be used in the event of GNSS outage


Open control interfaces

Management integration with standardized information models and optional use of our Ensemble Sync Director

Overview

Standard servers are taking over functions in enterprise networks, which previously used purpose-built hardware. Some are supporting critical infrastructure applications that require tight synchronization for efficient and reliable operation. Typical server hardware alone is not able to meet the required level of synchronization accuracy and resiliency. Our OSA 5400 TimeCard™ is a pluggable timing solution for delivering and assuring precise synchronization. It's designed with Oscilloquartz market-leading expertise and experience and can be plugged into standard servers for accurate PTP, SyncE, PPS and ToD synchronization.

The OSA 5400 TimeCard™ provides a comprehensive set of synchronizations functions including a GNSS receiver, PTP grandmaster, NTP server, SyncE and a very precise boundary clock. The half-size PCIecard can be plugged into any standard server to provide accurate timing including a comprehensive set of management and assurance features. With the OSA 5400 TimeCard™ installed in a server, applications have access to accurate and robust synchronization. Precise time information is provided by a PTP and NTP time server, which can be synchronized to UTC with the onboard GNSS receivers. Our OSA 5400 TimeCard™ is essential for any server hosting mission-critical and time-sensitive applications.



Oscilloquartz multisource aPNT+™ platform

OSA 5400 TIMECARD™

High-level specifications

Key capabilities

- Integrated GNSS receiver
- Integrated GM, BC, SC
- Integrated NTP server
- Robust design
- Add-on plugs into hosting device
- Extended holdover

PCIe card form factor

- PCIe interface (single lane)
- Half-width, standard-height, single or dual slot variants
- Commonly applied form factor with switches, routers among others

PTP functionalities

- Configurable as GM, BC, slave clock and APTS
- GM supported profiles:
 - IEEE 1588 2008 L3/L2,
 - ITU-T 8265.1 / 8275.1 / 8275.2
 - Power, broadcast
- PTP over L2 and over IPv4/IPv6 supported simultaneously

Timing accuracy

- +/-100nsec from UTC
- G.8272 / G.8273.1 compliant PRTC
- G.811 compliant PRC
- G.8262 / G.8264 Sync-E

Management

- Remote and local management using SSH/Telnet/ SNMP
- Open control interfaces

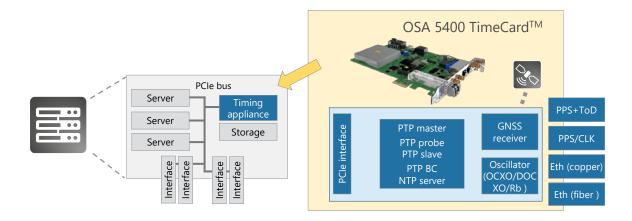
Built-in GNSS receiver

- 72-channel multi-GNSS
- Enhanced timing features
- Advanced jamming and spoofing detection
- GPS, GLONASS, BeiDou, Galileo

Applications in your network

PCIe timing card

- PCIe pluggable card provides any server with accurate and robust timing
- Precise synchronization of mission critical and time sensitive software application in mobile networks, critical infrastructure, power utilities, professional broadcasting, among others
- Time, frequency and phase synchronization with PTP, NTP, SyncE, TOD
- No need for external synchronization devices
- Best control with direct management integration through open module control



Holdover performance

	Clock	Aging / day (after 30 days)	Temperature stability	
Quartz	CXO Stratum 3 / G.812 Type III	±5x10 ⁻¹⁰	±50x10 ⁻¹⁰	
Quartz HQ+	High-quality OCXO G.812 Type I	±2x10 ⁻¹⁰	±2x10 ⁻¹⁰	
Quartz HQ++	High-quality DOCXO Stratum 2 / G.812 Type II	±5x10 ⁻¹¹	±1x10 ⁻¹¹	
Rubidium	Rubidium Stratum 2 / G.812 Type II	±5x10 ⁻¹²	±2x10 ⁻¹⁰	

Note: Effective daily aging after device has been powered for one month

	200nsec	400nsec	1.lusec	1.5usec	5usec	10usec	16ppb
Quartz	1 hours	2 hours	4 hours	5 hours	8 hours	14 hours	1 month
Quartz HQ+	3.5 hours	5.5 hours	11 hours	13.5 hours	27 hours	40 hours	7 months
Quartz HQ++	5.5 hours	8.5 hours	15 hours	18 hours	1.4 days	2 days	10 months
Rubidium	6 hours	11 hours	26.5 hours	1.4 days	3.3 days	5.2 days	9 years

Note: The above are typical values (1 sigma confident) assuming controlled temperature environment, after the device has been powered for one month and locked to GPS for 72 hours. Due to the excellent temperature stability of the HQ++, the HQ++ holdover will outperform the rubidium holdover when significant temperature variations are presented.

Main applications

- 1588v2 PTP grandmaster, boundary, and slave clocks
- PTP to Sync-E and Sync-E to PTP conversion
- GNSS receiver operating as PRTC and PRC
- NTP server

PTP master modes of operation

- PTP Telecom profiles:
 - ITU-T G.8265.1 & Telecom2008 frequency delivery profiles
 - ITU-T G.8275.2 time/phase delivery profile
 - ITU-T G.8275.1 time/phase delivery profile (full timing support) also used for DOCSIS 3.1
- PTP enterprise profile (mixed IP multicast and unicast)
- PTP power and utility profiles:
 - IEC/IEEE 61850-9-3
 - IEEE C37.238-2011
 - IEEE C37.238-2017
- PTP broadcast profiles:
 - SMPTE ST 2059-2
 - AES67 media profile
- Grandmaster simultaneous support for multiple profiles

PTP slave modes of operation

- PTP power and utilities profiles
 - IEC/IEEE 61850-9-3
 - IEEE C37.238-2011
 - IEEE C37.238-2017
- PTP telecom profiles:
 - ITU-T G.8265.1 & Telecom2008 frequency delivery profiles
 - ITU-T G.8275.2 time/phase delivery profile (APTS, partial timing support with BMCA and automatic asymmetry compensation to two remote masters)
 - ITU-T G.8275.1 time/phase delivery profile (full timing support)
- IEEE1588v2 default PTP profiles over L3 (Annex D) and L2 (Annex F)
- PTP enterprise profile (Mixed IP multicast and unicast)

PTP features

- Up to 64 unicast slaves at 128pps
- Full featured IEEE 1588-2008 PTP grandmaster, boundary, and slave clocks
- Assisted partial timing support (APTS) PTP input to backup GNSS outage over network with partial/ no timing support
- 1-step and 2-step clock

OSA 5400 TIMECARD™

- Dedicated or common IP PTP interface
- VLAN (IEEE 802.1Q) or untagged
- Sync-E input to PTP output (frequency) conversion
- Conversion between PTP profiles
- Maintain PTP slaves list
- Fixed asymmetry compensation

Synchronous Ethernet (SyncE)

- Compliant to the relevant sections of ITU-T G.8261 / G.8262 / G.8264
- Supported on ingress and egress
- G.811 compliant Sync-E primary reference clock (PRC) when locked to GNSS
- Ethernet synchronization message channel (ESMC)
- SyncE input for time holdover during GNSS outage

NTP server

- Smallest NTP server formfactor
- Security-hardened NTP server with Hardwarebased responder
- Stratum 1 NTP server when locked to GNSS
- NTP v1, v2, v3, v4 and SNTP over IPv4 /IPv6
- TIME & DAYTIME protocols
- Hardware-based timestamping
- Within +/-100nsec from UTC
- Hardware base DoS protection using NTP responder
- Up to 500,000 transactions per second
- Support PTP and NTP on same port
- PTP to NTP translation
- PTP backup in case of GNSS outage
- Stationary or moving platforms

GNSS receiver

- Provide high accuracy for PRTC-A applications
- Accuracy within +/-100nsec from UTC
- Independent 72-channel multi-constellation
- Supports single satellite timing modes
 - Survey fixed location
 - Configurable fixed location
- Navigation mode
- Configurable satellites SNR and elevation masks
- Advanced spoofing and jamming detection on device level
- Al based spoofing and jamming detection based on Ensemble Controller featuring NMS GNSS assurance
- GPS/QZSS L1 C/A and GLONASS L10F, BeiDou B1, Galileo E1, SBAS (QZSS, WAAS, EGNOS, MSAS)
- Up to three concurrent GNSS constellations
- User-configurable antenna cable delay compensation

- Micro-Miniature AMC4 RF connector, 50ohm (1.2mm mated height max)
- 3.3V@100mA max

External antenna

- User-configurable antenna cable delay compensation
- Voltage to antenna: +3.3VDC
- Antenna connector SMA-F (50ohm)

Ethernet interfaces

- Hardware-based timestamping
- One combo 100/1000BaseT (copper) or 1000BaseX (SFP - fiber) port
- Fiber port support SM/MM colored/non-colored SFP and single fiber SFP
- Copper port support PoE injector class 0

Programmable I/O:

- CH1: SMA-F PPS/ CLK (10MHz) I/O, 50 ohm
- CH2: SMA-F PPS/ CLK (10MHz) I/O, 50 ohm
- CH3*: SMA-F PPS/ CLK (10MHz) out, 50 ohm
- CH4:* SMA-F PPS/ CLK (10MHz) out, 50 ohm
- PPS+ToD I/O over RJ-45 (ToD HW ready)

^{*}supported on HQ++ and Rubidium versions



Frequency accuracy

• G.811 compliant PRC while locked to GNSS

Time and phase accuracy

- G.8272 / G.8273.1 compliant PRTC (±100nsec from UTC, MTIE<100nsec) while locked to GNSS
- During GNSS outage: time holdover using a G.811 PRC / G.8272 PRTC Sync-E input
 - Traceable to G.811 PRC: TimeError
 UTC +/-1µsec for 24 hrs
 - Traceable to G.8272 PRTC: TimeError
 UTC +/- lµsec for 72 hrs

Indicators

On board LEDs for power/GNSS/Ethernet status indication

Syncjack™ monitoring and assurance tools

- Clock accuracy for up to two clock probes computing TE and TIE of physical clocks
- Calculation TE/TIE between physical source and reference signals
- Programmable source and reference signals including SyncE, GNSS, PTP recovered clock.
- TE/TIE raw data collection and export to server
- Clock Analysis for up to two PTP clock probes packet TE/TIE
- Calculation of packet TE/TIE between physical reference signal and timestamps within the PTP packets
- Programmable reference signals including SyncE and GNSS
- TE/TIE raw data collection and export to server

Management and security

- In-band management (over PTP / SyncE port)
- Remote CLI Telnet & SSH (Secure Shell)
- Separate MGMT IP & PTP address
- VLAN and untagged
- System software download via TFTP & SCP (secure copy)
- Enable to disable each of the protocol via CLI
- Alarm log
- Syslog
- Remote authentication via RADIUS
- Remote, secured backup and restore
- Remote, secured SW upgrade
- Low touch provisioning using configuration file
- Multi-level user access
- Access control list (ACL)

- Full management using SNMP v2 / v3 including authentication and encryption
- · Alarms, inventory, and traps reporting to NMS
- Managed by ADVA Ensemble Controller and Ensemble Sync Director, including GNSS assurance toolkit

Regulatory and standards compliance

- ITU-T G.8261, G.8262, G.8264
- ITU-T G.8272, G.811
- ITU-T G.8265.1, G.8275.1. G.8275.2
- IEEE 1588v2 (PTP)
- RFC 1059 (NTPv1), RFC 1119 (NTPv2), RFC 1305 (NTPv3),
- RFC 5905 (NTPv4), RFC 4330 (SNTPv4)
- RFC868 (TIME), RFC867(DAYTIME)
- ETSI EN 300 386 V1.6.1
- EN 55024
- EN 55022 Class-B
- AS/NZS CISPR 22
- FCC CFR 47 Part 15 Subpart B
- ANSI C63.4 Class-B
- IEC/EN 61000-3-2
- IEC/EN 61000-3-3
- IEC/EN 61000-4-2 (ESD): ±15 kV / ±8 kV (air/contact)
- IEC/EN 61000-4-3 (RI)
- IEC/EN 61000-4-4 (EFT): 1 kV / 50 A (5/50 ns)
- IEC/EN 61000-4-5 (Surge): 4KV (10/700 µs)
- IEC/EN 61000-4-6 (CI)
- EN 60950-1: +A11, +A12, +2 (SAFETY)
- RoHS compliance

Mechanical

- Height 111.15mm, Half-length 165mm
- Width Quartz, HQ+: 14.47mm (single slot), HQ++/Rubidium: 34.8 mm (dual slot).

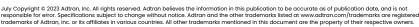
Environmental

- Operating temperature: 0°C to70°C
- Storage temperature: -40°C to +85°C / -104 to 185°F
- Humidity: 5 to 95% (non-condensing)

Power consumption

- Without PoE subtended device:
 - Quartz: 6.5W (typical), 10.5W (max.)
 - Quartz HQ+: 8.5W (typical), 14.5W (max.)
 - Quartz HQ++: 10.5W (typical), 18.5W (max.)
- Rubidium: 12.5W (typical), 20.5W (max.)
- Additional power with PoE subtended device up to 4W





Adtran warranty duration and entitlements vary by product and geography. For specific warranty information, visit www.adtran.com/warranty



TL9000

